Feasibility study of measurement of Higgs pair creation in a $\gamma\gamma$ collider

Shin-ichi Kawada¹, Katsumasa Ikematsu², Tohru Takahashi¹, Keisuke Fujii³, Yoshimasa Kurihara³

1- Advanced Sciences of Matter, Hiroshima University 1-3-1, Kagamiyama, Higashi-Hiroshima, Hiroshima, 739-8530, Japan

2- Department für Physik, Universtät Siegen D-57068, Siegen, Germany

3- High Energy Accelerator Research Organization (KEK) 1-1, Oho, Tsukuba, Ibaraki, 305-0801, Japan

We studied the feasibility of measurement of Higgs pair creation in a $\gamma\gamma$ collider. We found the optimum collision energy is around 270 GeV from the sensitivity study with Higgs boson mass of 120 GeV/ c^2 . Main backgrounds are $\gamma\gamma \to WW$, $\gamma\gamma \to ZZ$, and $\gamma\gamma \to b\bar{b}b\bar{b}$ at the optimum collision energy. The preliminary analysis shows $\gamma\gamma \to HH$ could be observed with the statistical significance $\sim 5\sigma$ when we chose correct assignment of a track by using color singlet information.

1 Introduction

A Photon Linear Collider (PLC) has been considered as a possible option of the International Linear Collider (ILC). In the PLC, high energy photons are generated by using inverse Compton scattering between electrons and laser photons. An outline of PLC is shown in Figure 1. Details of PLC are found in [1].

In this study, we investigated the feasibility of studying the self-coupling of Higgs boson. The Higgs self-coupling constant λ can be represented as $\lambda = \lambda^{\rm SM}(1 + \delta \kappa)$

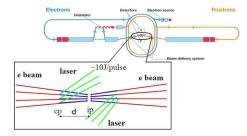


Figure 1: An outline of PLC. Positron beam replaced to electron beam.

which contributes via the diagram shown in Figure 2 to the Higgs pair production in photon-photon collision. $\lambda^{\rm SM}$ is the Higgs boson self-coupling constant which is included in the Standard Model, and $\delta\kappa$ is the deviation from the Standard Model.

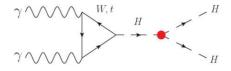


Figure 2: A diagram of Higgs pair production by $\gamma\gamma$ collision via the self-coupling.

Theoretical studies have been performed for this process by several authors [2, 3, 4]. However, the cross-section of Higgs self-coulping is very small, experimental feasibility against

huge backgrounds is yet to be studied. In this study, we investigated feasibility to observe Higgs pair production in high energy photon collision by Monte-Calro simulation using a realistic luminosity spectrum based on a set of PLC parameters.

2 Optimization of $\gamma\gamma$ collision energy

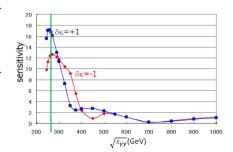
In order to decide the optimum collision energy, we defined the statistical sensitivity for the $\delta \kappa$ as;

sensitivity =
$$\frac{|N(\delta\kappa) - N_{\rm SM}|}{\sqrt{N_{\rm obs}}} = \frac{L |\eta\sigma(\delta\kappa) - \eta\sigma_{\rm SM}|}{\sqrt{L(\eta\sigma(\delta\kappa) + \eta_{\rm BG}\sigma_{\rm BG})}}$$

where, $N(\delta\kappa)$ is the expected number of events as a function of $\delta\kappa$, and $N_{\rm SM}$ is the expected number of events from the Standard Model. $\sigma(\delta\kappa)$ and $\sigma_{\rm SM}$ are the cross-section of Higgs boson production as a function of $\delta\kappa$ and for the Standard Model. $L, \eta, \eta_{\rm BG}$, and $\sigma_{\rm BG}$ are the integrated luminosity, detection efficiency for signal, detection efficiency for background, and the cross-section of background processes, respectively. For $\eta=1$ and $\eta_{\rm BG}=0$, the sensitivity is written as;

sensitivity =
$$\sqrt{L} \frac{|\sigma(\delta \kappa) - \sigma_{\rm SM}|}{\sqrt{\sigma(\delta \kappa)}}$$
.

Figure 3 shows the sensitivity plot as a function of the energy of $\gamma\gamma$ interaction, $\sqrt{s_{\gamma\gamma}}$, for the Higgs boson mass of 120 GeV/ c^2 with integrated luminosity of 1000 fb⁻¹. The cross-section of signal was calculated by using the formula given in [3] for the case of $\delta\kappa=\pm 1$ as indicated in Figure 3. From this result, we set $\sqrt{s_{\gamma\gamma}}=270$ GeV for this study.



3 Beam parameters

The parameters for the electron and laser beams are chosen to maximize $\gamma\gamma$ luminosity around $\sqrt{s_{\gamma\gamma}}=270~{\rm GeV}$ based on TESLA optimistic parameters [5], where we assumed the same parameters with the TESLA except for the electron beam energy (Table

Figure 3: Sensitivity plot for the function of $\sqrt{s_{\gamma\gamma}}$. Green line shows the optimum energy, 270 GeV.

1). The luminosity distribution for the parameters was simulated by CAIN [6] and is shown in Figure 4.

4 Signal and backgrounds

Figure 5 shows the cross-section for various $\gamma\gamma$ and e^+e^- processes as a function of the center mass energy. It indicates that the $\gamma\gamma \to WW$ and $\gamma\gamma \to ZZ$ processes will be the main backgrounds at $\sqrt{s_{\gamma\gamma}} = 270$ GeV.

Since the main decay mode of the Higgs boson of 120 GeV/ c^2 is $H \to b\bar{b}$ (branching ratio ~ 0.68) [7], we consentrated on the case of $\gamma\gamma \to HH \to b\bar{b}b\bar{b}$. Therefore, the $\gamma\gamma \to b\bar{b}b\bar{b}$ process is also considered as a background source.

LCWS11 2

E_e [GeV]	190
$N/10^{10}$	2
σ_z [mm]	0.35
$\gamma \varepsilon_{x/y} \ [10^{-6} \mathrm{mrad}]$	2.5/0.03
$\beta_{x/y}$ [mm] @ IP	1.5/0.3
$\sigma_{x/y}$ [nm]	96/4.7
$\lambda_L \text{ [nm]}$	1054
Pulse energy [J]	10
$x = 4\omega E_e/m_e^2$	3.76

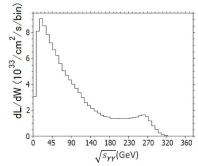


Table 1: The parameters of electron and laser Figure 4: Luminosity distribution simulated beams. by CAIN.

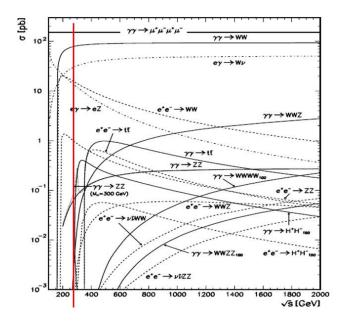


Figure 5: Cross-sections of processes as a function of center mass energy. The red line shows the optimum collision energy, 270 GeV.

Then we estimated the number of events by convoluting the luminosity distribution, i.e.:

$$N_{\rm events} = \int \sigma(\sqrt{s_{\gamma\gamma}}) \frac{dL}{d\sqrt{s_{\gamma\gamma}}} d\sqrt{s_{\gamma\gamma}}$$

We caluculated $\gamma\gamma \to HH$ by using the formula in [3, 4], $\gamma\gamma \to WW$ by using HELAS [8], $\gamma\gamma \to ZZ$ by using gamgamZZ-code [9, 10], and $\gamma\gamma \to b\bar{b}b\bar{b}$ by using GRACE [11]. The numerical integration and event generation was performed by a Monte-Calro integration and event generation program BASES/SPRING [12]. We expect 16 events/year for $\gamma\gamma \to HH$, 1.462×10^7 events/year for $\gamma\gamma \to WW$, 1.187×10^4 events/year for $\gamma\gamma \to ZZ$. For $\gamma\gamma \to b\bar{b}b\bar{b}$, 5.872×10^4 events/year is expected for events with $b\bar{b}$ mass of grater than 15 GeV/ c^2 .

5 Simulation and analysis

JSF (JLC Study Framework) [13, 14] was used as the simulation framework in this study. Pythia [15] was used for the parton shower and hadronization. A fast simulator [14] was used for the detector simulation instead of full simulation. We generated 5×10^4 Monte-Calro events for $\gamma\gamma \to HH$, 7.5×10^7 for $\gamma\gamma \to WW$, 1×10^6 for $\gamma\gamma \to ZZ$, and 1×10^6 for

First, we applied the forced 4-jet clustering to reconstruct the jets by using JADE clustering algorithm [16]. In order to select proper combination of reconstructed jets, χ_i^2 s $(i = H, W, Z, b\bar{b})$ were calculated as;

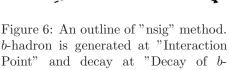
$$\chi_i^2 = \min \left[\frac{(M_1 - M_i)^2}{\sigma_{2ji}} + \frac{(M_2 - M_i)^2}{\sigma_{2ji}} \right],$$

where M_1 and M_2 are reconstructed particle mass. M_i $(i = H, W, Z, b\bar{b})$ are the mass of Higgs boson, W boson, Z boson, and the invariant mass of $b\bar{b}$ (10 GeV). $\sigma_{2ji}(i=H,W,Z,b\bar{b})$ are the mass resolutions for H, W, Z, and $b\bar{b}$, respectively. The jet combination which has the least χ_i^2 was considered as the most probable combination.

In order to distinguish b quarks, we used "nsig" method in this study. Figure 6 shows the outline of "nsig" method. For each charged track in a reconstruct jet, $N_{\rm sig} \equiv L/\sigma_L$ was calculated, where L is the closest approach to the "Interaction Point" of the track in the plane perpendicular to the beam, and σ_L is its resolution. Then $N_{\text{offv}}(a)$, the number of tracks which have $N_{\text{sig}} > a$, is calculated for

Before optimizing selection criteria, we applied the pre-selection:

- $N_{\text{iet}}(N_{\text{offv}}(3.0) \ge 1) \ge 3$,
- $N_{\text{iet}}(N_{\text{offv}}(3.0) \ge 2) \ge 2$,



hadron". Arrows and dotted lines are the particle tracks and extrapolate particle tracks.

where $N_{\rm jet}(N_{\rm offv}(3.0) \ge b)$ is the number of jets in which $N_{\rm offv}(3.0)$ is greater than or equal

Then we applied the Neural Network analysis to optimize the event selection criteria. JETNET [17] was used to train and to evaluate performance of the Neural Network. The Neural Network was trained for each background separately so as to maximize the statistical significance Σ defined by

$$\Sigma \equiv \frac{N_{\rm signal}}{\sqrt{N_{\rm signal} + N_{\rm BG}}},$$

where $N_{\rm signal}$ and $N_{\rm BG}$ are the number of signal and background events. Table 2 shows the cut statistics with JADE clustering. From Table 2, the Σ was calculated to be 1.17 σ .

To investigate possible improvement of event selection and background suppression, we chose correct assignment of tracks to each jet as well as correct selection of jet pairs from a parent particle by using color singlet information from event generators. It was applied to $\gamma\gamma \to HH, WW, ZZ$, but not to $\gamma\gamma \to b\bar{b}b\bar{b}$, because color singlet combination for $b\bar{b}$

	HH	WW	ZZ	$b ar{b} b ar{b}$
expected events	80	7.31×10^7	59350	293600
pre-selection	47.93	81655	5167	84491
W filter	12.34	8.772	193.4	568.4
$b\bar{b}$ filter	8.238	0	84.40	13.21
Z filter	4.994	0	7.359	5.872

Table 2: Cut statistics with JADE clustering.

pair in $b\bar{b}b\bar{b}$ event is not trivial. Table 3 shows the cut statistics after optimizing the Neural Network for perfect jet clustering. From Table 3, the Σ was calculated to be 4.95 σ . This result indicates that the $\gamma\gamma\to HH$ could be observed with $\sim 5\sigma$ with the integrated luminosity corresponds to 5-year operation of the PLC, if we could improve performance of the jet clustering and b-tagging algorithm.

	HH	WW	ZZ	$b ar{b} b ar{b}$
expected events	80	7.31×10^{7}	59350	293600
pre-selection	46.64	55836	4172	84491
W filter	38.58	4.873	98.84	2179
$b\bar{b}$ filter	34.50	2.924	27.76	2.642
Z filter	33.06	2.924	5.935	2.642

Table 3: Cut statistics with perfect clustering.

6 Summary

We studied the feasibility of measurement of Higgs pair creation in the PLC particulary against large background processes such as $\gamma\gamma \to WW$, $\gamma\gamma \to ZZ$, and $\gamma\gamma \to b\bar{b}b\bar{b}$. The optimum collsion energy was found to be 270 GeV from the sensitivity study with Higgs boson mass of 120 GeV/ c^2 . The result is preliminary in a sense that systematic error of the Neural Network analysis is yet to be evaluated, but it indicates that $\gamma\gamma \to HH$ could be observed with $\sim 5\sigma$ with the integrated luminosity corresponds to 5-year operation of the PLC if we could choose correct assignment of tracks by using color singlet information.

7 Acknowledgments

The authors would like to thank ILC physics working group [18] for useful discussions. This work is supported in part by the Creative Scientific Research Grant No. 18GS0202 of the Japan Society for Promotions of Science (JSPS), the JSPS Core University Program, and the JSPS Grant-in-Aid for Science Research No. 22244031, and the JSPS Specially Promoted Research No. 23000002.

References

 E. Boos, A. De Roeck, I. F. Ginzburg, K. Hagiwara, R. D. Heuer, G. Jikia, J. Kwiecinski, D. J. Miller, T. Takahashi, V. I. Telnov, T. Rizzo, I. Watanabe, P. M. Zerwas, arXiv:hep-ph/0103090v1 (2001)

- [2] R. Belusevic, G. Jikia, Phys. Rev. D. Vol 70, 073017
- [3] E. Asakawa, D. Harada, S. Kanemura, Y. Okada, K. Tsumura, Phys. Lett. B 672 (2009) 354
- [4] E. Asakawa, D. Harada, S. Kanemura, Y. Okada, K. Tsumura, arXiv:0902.2458 [hep-ph]
- [5] B. Badelak et al., International Jornal of Modern Physics A19/,5097-5186
- [6] http://www-jlc.kek.jp/subg/ir/Program-e.html
- [7] Nozomi Maeda, Keisuke Fujii, Katsumasa Ikematsu, Yoshimasa Kurihara, Tohru Takahashi, proceedings of the ILC Physics Working Group Meetings at KEK, arXiv:1008.0907 [hep-ph] (2009)
- [8] H. Murayama, I. Watanabe, K. Hagiwara, KEK-91-11
- [9] G. J. Gounaris, J. Layssac, P. I. Porfyriadis, F. M. Renard, arXiv:hep-ph/9909243v3 (1999)
- [10] T. Diakonidis, G. J. Gounaris, J. Layssac, Eur. Phys. J. C50, 47-52 (2007)
- [11] F. Yuasa et al. Prog. Theor. Phys. Suppl. 138 (2000) 18 [arXiv:hep-ph/0007053]
- [12] S. Kawabata, Comput. Phys. Commun. 88 (1995) 309.
- [13] ACFA Linear Collider Working Group, arXiv:hep-ph/010916v1 (2001)
- [14] "The JSF home page" http://www-jlc.kek.jp/subg/offl/jsf/
- [15] Torbjörn Söstrand, Stephan Mrenna, Peter Skands, arXiv:hep-ph/0603175 (2006)
- [16] W. Bartel $et\ al.,\ Z.\ Phys.\ C33:23\ (1986)$
- [17] C. Peterson, T. Rognvaldsson, L. Lonnblad, Comput. Phys. Commun. 81, (1994) 185, we used a ROOT-base version of JETNET, http://www.hep.uiuc.edu/home/catutza/root_to_jetnet/rtj.html
- [18] http://www-jlc.kek.jp/subg/physics/ilcphys

LCWS11 6